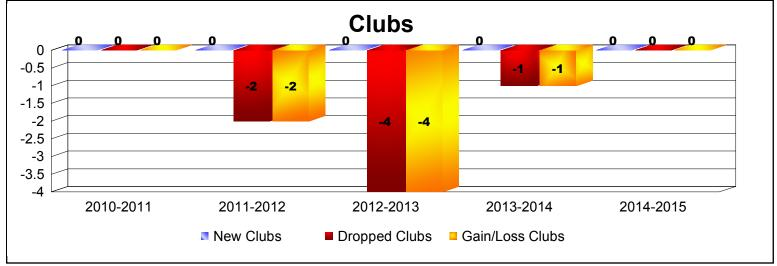
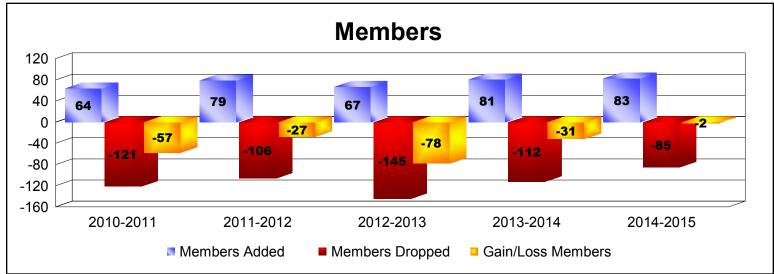
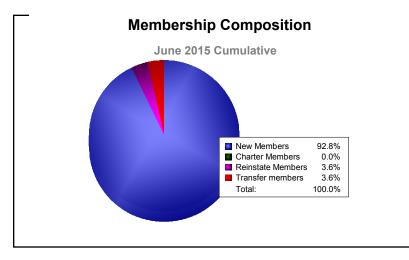
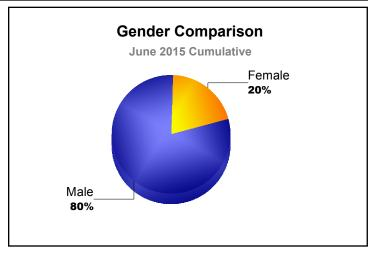
District 1 CN As of June 2015 Cumulative

Year	New Clubs	Dropped Clubs	Gain/ Loss Clubs	New Members	Charter Members	Reinstate Members	Transfer Members	Total Member Added	Total Members Dropped	Gain/ Loss Members
2010-2011	0	0	0	58	0	2	4	64	-121	-57
2011-2012	0	-2	-2	72	0	2	5	79	-106	-27
2012-2013	0	-4	-4	58	1	3	5	67	-145	-78
2013-2014	0	-1	-1	73	0	3	5	81	-112	-31
2014-2015	0	0	0	77	0	3	3	83	-85	-2
Average	0	-1	-1	68	0	3	4	75	-114	-39









MBR0065 Page 1 of 1 7/23/2015 9:11:40AM